MEET THE NEW

VISTA // SUNSTAR





Simply the Best

Best in class features include highest exterior storage capacity, largest holding tanks and most expansive views, thanks to its 1-piece windshield and streamlined A-pillars.

Driver Confidence Package

A suite of 9 advanced technologies, including Intelligent Adaptive Cruise Control and Lane Keeping System, provides added assurance to help you arrive relaxed and refreshed.

Contemporary Design

New contemporary interior styling featuring a spacious lounge, luxurious Ultrafabrics® Select furnishings, and available powered StudioLoft $^{\text{\tiny{M}}}$ bed.

Exterior Upgrades

Arrive in style with the available High-Rez[™] Exterior Upgrade Package featuring premium full-body paint, LED lamps and more.

One Panel, One App

Winnebago Control[™] provides convenient access to all major coach systems from an easy-to-use control panel or your phone app.

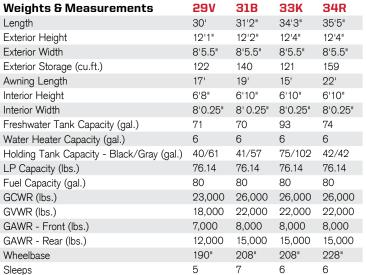
Beautiful Scenery

Frameless, tinted windows offer stunning, unobstructed views from your coach.










Winnebago's® continuing program of product improvement makes specifications, equipment, model availability, and prices subject to change without notice. Published content reflects the most current product information at the time of printing. Please consult your dealer for individual vehicle features and specifications.

LUXE SERENITY Wood is Gray w/Pacific White upper cabinets





29V 33K



sleeping areas. Floorplans are representations only and are subject to change. Please contact a certified Winnebago dealer for more information.

Décor

TOWN & COUNTRY









FLINTSTONE



DEEP SEA



TOREADOR



CLOUDBURST



MOONLIGHT

LaMesaRV.com 800-496-8778



SUNSTAR NPF

With exclusive features and advanced energy technology, the spacious new Sunstar® National Park Foundation Limited Edition gives you the freedom to travel comfortably — in a coach sized to fit almost any campsite.



Upgraded Solar Energy System

Standard 320-amp hour lithium-ion battery, charge controller and 3 solar panels provide 3 times the unplugged power.

Enhanced Outdoor Living

The standard armless patio awning overlaps the batwing awning: to provide 2 sides of seamless wraparound protection and 310 sq. ft. of covered exterior living and entertaining space.

Outdoor-Inspired Style

The NPF edition stands out with its special mountaininspired paint scheme, while its "Town and Country" interior with Salinas oak cabinets and trim provides a special outdoorsy feel reminiscent of our most iconic national parks.

Beautiful Scenery

Frameless, tinted windows offer stunning, unobstructed views from your coach.

Exterior Kitchen

The Tailgate Package is perfect for entertaining or cooking while chilling outside. The exterior galley includes a refrigerator, sink, LP quick connect for a portable stove or grill, and other convenient accessories.







Weights & Measurements	29NP
Exterior Length	30'
Exterior Height	12'1"
Exterior Width	8'5.5"
Exterior Storage (cu.ft.)	122
Awning Length	17'
Interior Height	6'8"
Interior Width	8'0.25"
Freshwater Tank Capacity (gal.)	71
Water Heater Capacity (gal.)	6
Holding Tank Capacity - Black (gal.)	40
Holding Tank Capacity - Gray (gal.)	61
LP Capacity (lbs.)	76.14
Fuel Capacity (gal.)	80
GCWR (lbs.)	23,000
GVWR (lbs.)	18,000
GAWR - Front (lbs.)	7,000
GAWR - Rear (lbs.)	12,000
Wheelbase	190"
Sleeps	5

Features: Special-Themed Premium Full-Body Paint Design, Premium LED Headlamps/Turn Signals/Fog Lamps, Grille Inlay Applique, 270° Bat-Wing Awning, Armless Patio Awning with Wind Sensor, SumoSprings® Suspension Enhancement, Lithionics® 320AH Lithium House Battery w/Bluetooth Monitoring, Three 115W Roof-Mounted Solar Panels (345 Total Watts) with 30 Amp Battery Charge Controller

Winnebago's® continuing program of product improvement makes specifications, equipment, model availability, and prices subject to change without notice. Published content reflects the most current product information at the time of printing. Please consult your dealer for individual vehicle features and specifications.



29NP

Note: Dotted lines denote overhead storage area. Blue dashed lines denote sleeping areas. Floorplans are representations only and are subject to change. Please contact a certified Winnebago dealer for more information.



Exteriors



CANYONLANDS



GLACIER

Décor

TOWN & COUNTRY



Ultrafabrics Select



Bedspread Countertop



Residential Vinyl Flooring

l Salinas



LaMesaRV.com 800-496-8778



MEET THE NEW

VISTA NPF

With exclusive features and advanced energy technology, the spacious new Vista® National Park Foundation Limited Edition gives you the freedom to travel comfortably — in a coach sized to fit almost any campsite.



Upgraded Solar Energy System

Standard 320-amp hour lithium-ion battery, charge controller and 3 solar panels provide 3 times the unplugged power.

Enhanced Outdoor Living

The standard armless patio awning overlaps the batwing awning: to provide 2 sides of seamless wraparound protection and 310 sq. ft. of covered exterior living and entertaining space.

Outdoor-Inspired Style

The NPF edition stands out with its special mountaininspired paint scheme, while its "Town and Country" interior with Salinas oak cabinets and trim provides a special outdoorsy feel reminiscent of our most iconic national parks.

Beautiful Scenery

Frameless, tinted windows offer stunning, unobstructed views from your coach.

Exterior Kitchen

The Tailgate Package is perfect for entertaining or cooking while chilling outside. The exterior galley includes a refrigerator, sink, LP quick connect for a portable stove or grill, and other convenient accessories.







Weights & Measurements	29NP
Exterior Length	30'
Exterior Height	12'1"
Exterior Width	8'5.5"
Exterior Storage (cu.ft.)	122
Awning Length	17'
Interior Height	6'8"
Interior Width	8'0.25"
Freshwater Tank Capacity (gal.)	71
Water Heater Capacity (gal.)	6
Holding Tank Capacity - Black (gal.)	40
Holding Tank Capacity - Gray (gal.)	61
LP Capacity (lbs.)	76.14
Fuel Capacity (gal.)	80
GCWR (lbs.)	23,000
GVWR (lbs.)	18,000
GAWR - Front (lbs.)	7,000
GAWR - Rear (lbs.)	12,000
Wheelbase	190"
Sleeps	5


Features: Special-Themed Premium Full-Body Paint Design, Premium LED Headlamps/Turn Signals/Fog Lamps, Grille Inlay Applique, 270° Bat-Wing Awning, Armless Patio Awning with Wind Sensor, SumoSprings® Suspension Enhancement, Lithionics® 320AH Lithium House Battery w/Bluetooth Monitoring, Three 115W Roof-Mounted Solar Panels (345 Total Watts) with 30 Amp Battery Charge Controller

Winnebago's® continuing program of product improvement makes specifications, equipment, model availability, and prices subject to change without notice. Published content reflects the most current product information at the time of printing. Please consult your dealer for individual vehicle features and specifications.



29NP

Note: Dotted lines denote overhead storage area. Blue dashed lines denote sleeping areas. Floorplans are representations only and are subject to change. Please contact a certified Winnebago dealer for more information.



GLACIER

Exteriors

CANYONLANDS





Bedspread Countertop



Flooring



Salinas





winnebago.com